2018-2019 **ONSLOW COUNTY PROFILE**

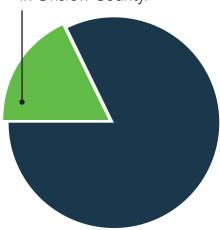
In the 34 counties the Food Bank services, nearly 600,000 individuals are living at or below the poverty line. Food insecurity has emerged as a defined reality for hundreds of thousands Americans who cannot keep food on the table. The Food Bank works every day to nourish people while building solutions to hunger through programming and

THE NEED County population¹: 192,685

| Food insecurity ¹ | |
|---|--------|
| Number of people who are food insecure | 28,160 |
| Percentage of people who are food insecure | 14.6% |
| Children under 18 who are food insecure | 9,570 |
| Percentage of children under 18 who are food insecure | 20.3% |
| Individuals over 65 who are living below the poverty level ² | 1,406 |

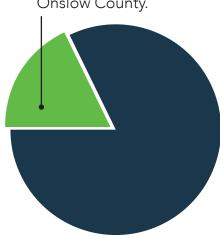
| Hunger ³ | |
|--|--------|
| Number of children receiving free/reduced school meals | 12,553 |
| Percentage of children receiving free/reduced school meals | 26.6% |
| Unemployment ⁴ | |
| Percentage unemployment June 2019 | 5.3% |

14.6% 28,160 people are food insecure in Onslow County.



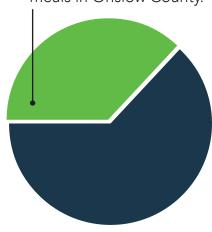
20.3%

9.570 children under 18 are food insecure in Onslow County.



26.6%

12,553 children receiving free/reduced school meals in Onslow County.



ADDRESSING NEEDS

| Total lbs. of food distributed by the Food Bank in 2018-2019 | 82 million lbs. |
|--|-----------------|
| Total meals provided in this county | 2,875,396 meals |
| Total lbs. of food distributed in this county | 3,450,475 lbs. |

TOP AGENCIES

Folkstone Original Free Will Mt. Carmel, Inc. HELPS Onslow Community Outreach Open Door Management St. Julia AME Zion

